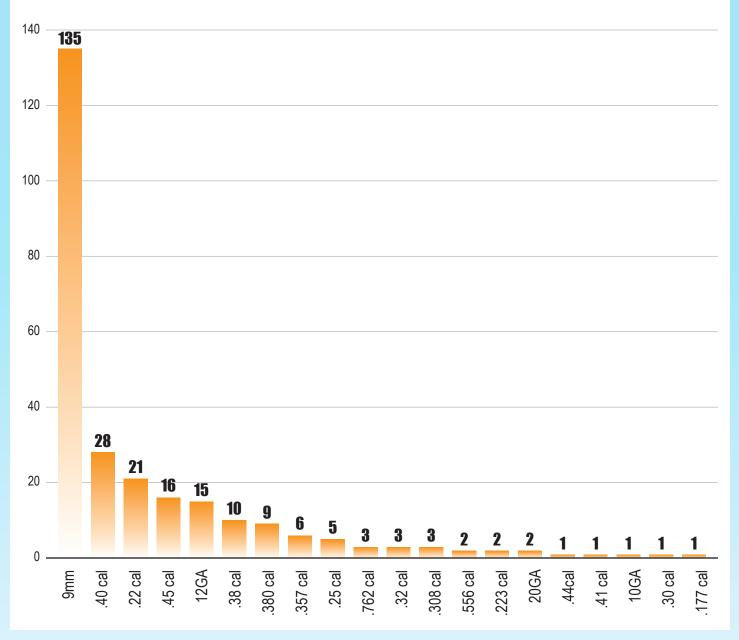
Weapon Breakdown by Caliber



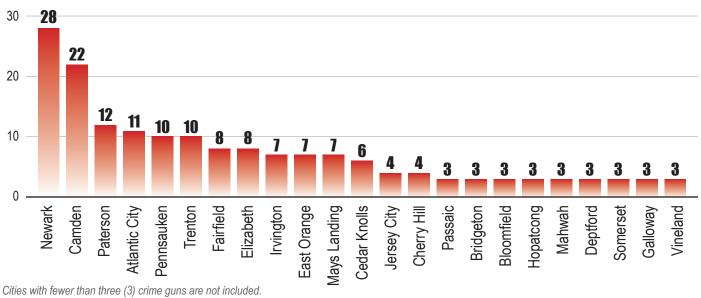
The information in this report is based upon data from NJTrace, submitted by arresting agencies. It is preliminary and subject to further analysis. Shooting-Hits are defined as incidents where an individual is struck by a projectile fired from a firearm and survives and where the intention was not to injure or harm oneself. Shooting-Murders are defined the same except the victim dies as a direct result of the gunshot wound(s).

Gun Recovery Numbers Statewide

Total Crime Guns Recovered	265
Found Property/Turned in	100
Guns with Possessors	165
Individuals Arrested with more than One Crime Gun	15

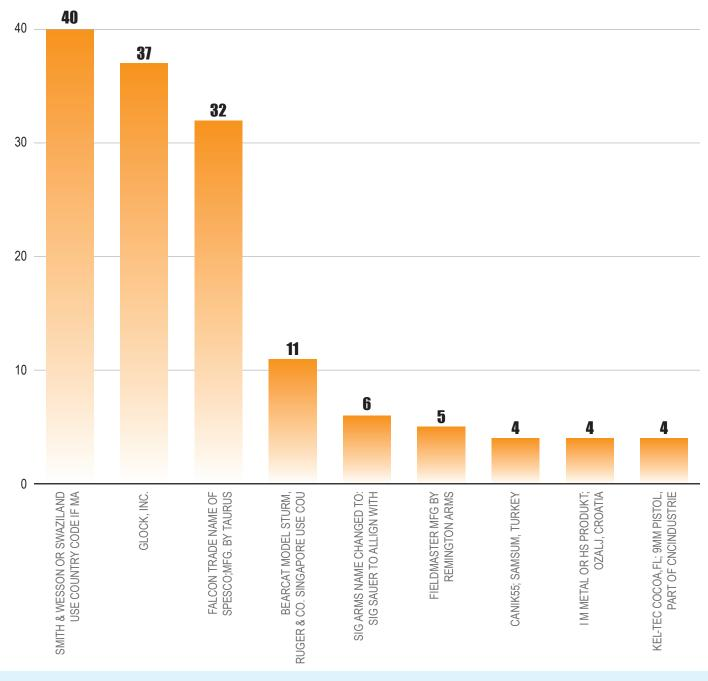
New Jersey Counties 59 60 48 40 26 20 16 13 13 12 11 9 9 9 8 8 7 4 3 3 3 2 1 1 0 Ocean Sussex Atlantic Passaic Warren Essex Camden Hudson Bergen Salem Hunterdon Cape May Morris Mercer Union Burlington Cumberland Monmouth Somerset Gloucester Middlesex

New Jersey Cities



The information in this report is based upon data from NJTrace, submitted by arresting agencies. It is preliminary and subject to further analysis. Shooting-Hits are defined as incidents where an individual is struck by a projectile fired from a firearm and survives and where the intention was not to injure or harm oneself. Shooting-Murders are defined the same except the victim dies as a direct result of the gunshot wound(s).

Weapon Breakdown by Manufacturer



This chart reflects the information provided to the New Jersey State Police through NJTrace, a statewide program that relies on local police departments to input data on guns used in the commission of a crime. This chart does not rely on any reports from the federal Bureau of Alcohol, Tobacco, Firearms and Explosives (ATF). The information is preliminary and subject to further analysis.

Shooting Victim Breakdown		
	This Month	Last Month
Shooting Hits Victims	29	60
Shooting Murder Victims	s 18	21
Total Shooting Victims	47	81

18 Shooting-Murder Victims

38%

29 Shooting-Hit Victims

