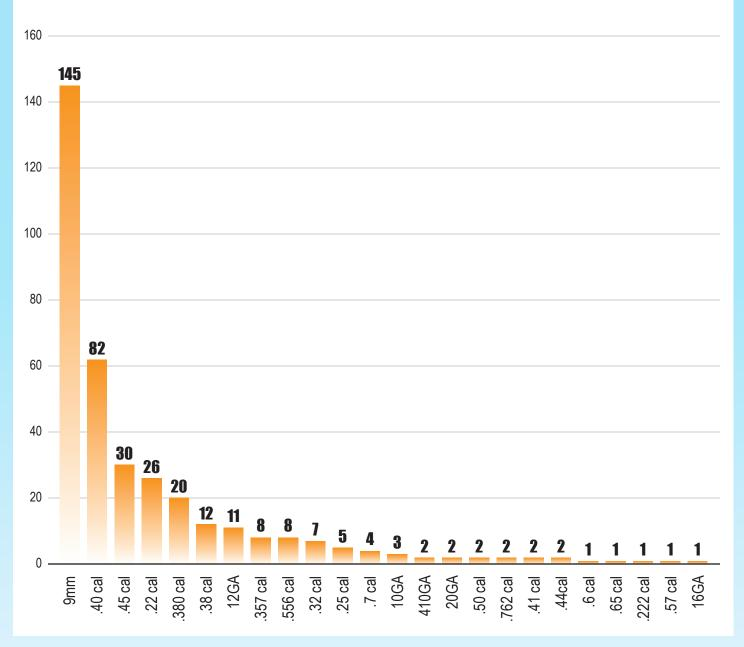
### Weapon Breakdown by Caliber

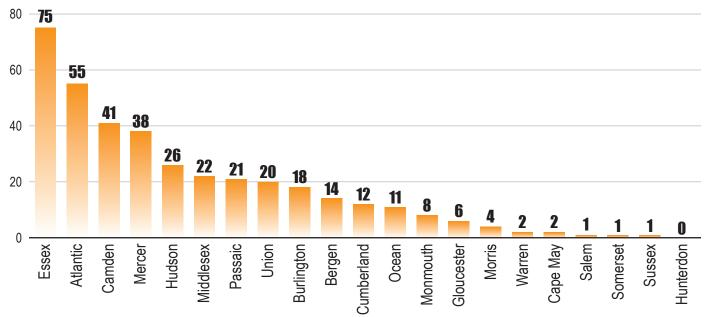


The information in this report is based upon data from NJTrace, submitted by arresting agencies. It is preliminary and subject to further analysis. Shooting-Hits are defined as incidents where an individual is struck by a projectile fired from a firearm and survives and where the intention was not to injure or harm oneself. Shooting-Murders are defined the same except the victim dies as a direct result of the gunshot wound(s).

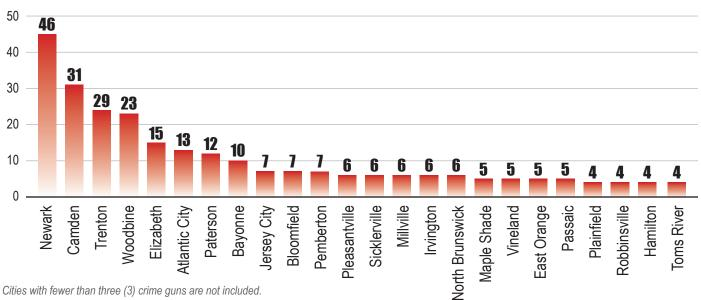
#### **Gun Recovery Numbers Statewide**

Total Crime Guns Recovered	378
Found Property/Turned in	113
Guns with Possessors	265
Individuals Arrested with more than One Crime Gun	28

### **New Jersey Counties**

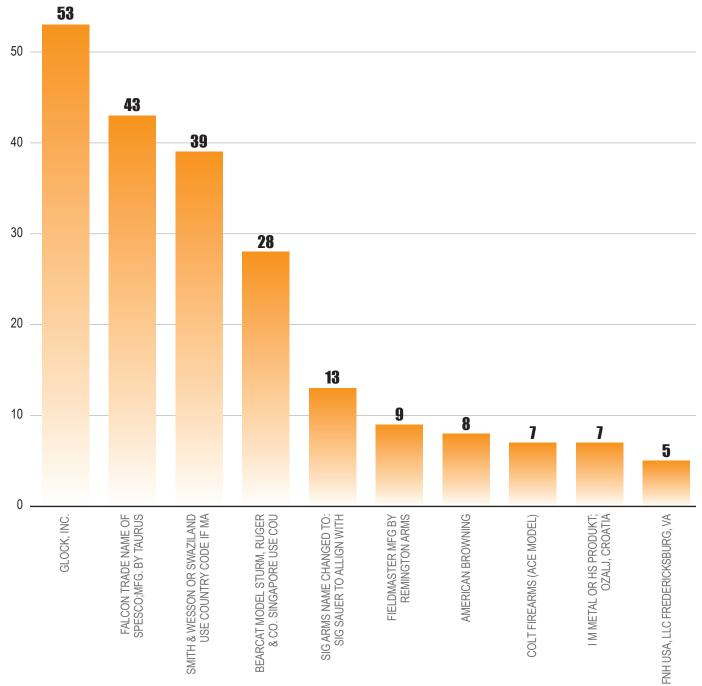


#### **New Jersey Cities**



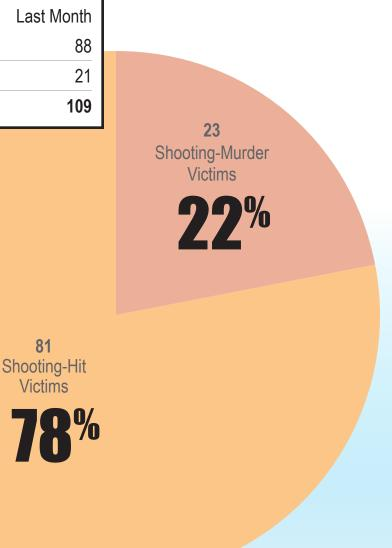
The information in this report is based upon data from NJTrace, submitted by arresting agencies. It is preliminary and subject to further analysis. Shooting-Hits are defined as incidents where an individual is struck by a projectile fired from a firearm and survives and where the intention was not to injure or harm oneself. Shooting-Murders are defined the same except the victim dies as a direct result of the gunshot wound(s).

### Weapon Breakdown by Manufacturer



This chart reflects the information provided to the New Jersey State Police through NJTrace, a statewide program that relies on local police departments to input data on guns used in the commission of a crime. This chart does not rely on any reports from the federal Bureau of Alcohol, Tobacco, Firearms and Explosives (ATF). The information is preliminary and subject to further analysis.

Shooting Victim Breakdown		
	This Month	Last Month
Shooting Hits Victims	81	88
Shooting Murder Victims	23	21
Total Shooting Victims	104	109



81

Victims